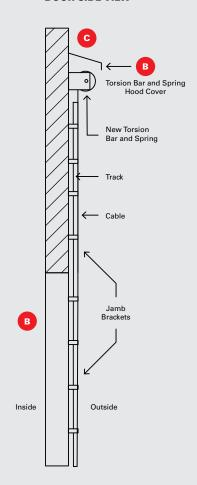


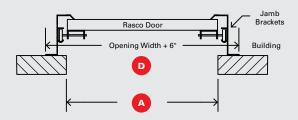
COMPANY		PREPARED BY			
EMAIL			PHONE NUMBER		
ADDRESS					
CITY			STATE	ZIP	
PURCHASE ORDER NUMBER			DATE RE	QUIRED	QTY
TAG					
SPECIAL INSTRUCTIONS (Please note if this is for a quote)					
A	Opening Width:			ft _	in
B	Opening Height:			ft _	in
C	Is there clearance above for door? (Opening Height + Door Height + 2')			☐ Yes	□ No
D	Is there side to side clearance? (Opening Width + 6" with 2" Track and 7" for 3" Track			☐ Yes	□ No
E	Any interference on outside of building?			☐ Yes	□ No
F	Is the door to be motor operated?			☐ Yes	□ No
G	Rasco Door Track Size:			□ 2 in	□ 3 in
H	Is a hood cover needed?			☐ Yes	□ No
	Security Door Height:			ft _	in

DOOR SIDE VIEW




NOTES: A solid shaft is required on all doors 12' or wider or motorized.

DOORTOP ABOVE



Measuring Guide






Track to bollard

To make sure you have clearance for your Rasco door.

Outside to outside of existing track

To ensure a proper fit with your door.





Distance from wall to furthest part of existing track at top of the opening

To ensure a proper seal on the sides, many tracks are farther away from wall at top of opening.

Wall to outside edge of roll or distance to back of roll

To ensure a tight seal on the sides.

